# MBH Euró Rövid Kötvény Alap

(MBH Euro Short Term Bond Fund)

Monthly Fact Sheet – 31 January 2025

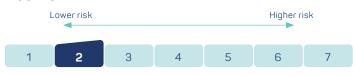
## Investment policy

The fund's objective is to offer attractive risk/return profile investment opportunities to its investors by investing in typically short- and medium-term bonds, interest-bearing investment instruments, or ETFs and investment funds providing such exposures, in emerging and developed markets. The fund's bond investments primarily target corporate bonds in both developed and emerging markets, but mortgage-backed securities and government bonds may also be included in the investments. The portfolio includes significant weightings of both investment grade bonds and higher-risk (high-yield) bonds. In addition to bonds, the fund may also invest in other interest-bearing instruments and deposits. The bondholder can take on other interest rate exposures through direct investments by the Fund or indirectly through ETFs or investment funds. The Fund also includes instruments issued/denominated in correncies other than the euro, however, the Fund's currency exposure, calculated in conjunction with currency hedging transactions, is predominantly in euros.

# **Recommended for**

The Fund primarily offers investment opportunities for investors seeking medium-risk investment opportunities providing dollar exposure. The profile of the typical investor of the Fund: an investor who tolerates higher risks in corporate bonds (especially in the so-called high gield category) and emerging markets, seeking flexible investment formats and aiming to invest for a medium-term horizon (minimum of 3 years).

## Aggregate risk indicator



## **Recommended investment horizont**

|  | Few days | 1 month | 6 months | 1 year | 2 years | 3 years | 5 years |  |
|--|----------|---------|----------|--------|---------|---------|---------|--|
|--|----------|---------|----------|--------|---------|---------|---------|--|

#### Performance

|      | 3<br>months | 6<br>months | 1 year           | 3 years | 5 years                   | Since launch<br>date | 2024   | 2023  | 2022   | 2021  | 2020  |
|------|-------------|-------------|------------------|---------|---------------------------|----------------------|--------|-------|--------|-------|-------|
|      | Period      | ic yield    | Annualized yield |         | Calendar year performance |                      |        |       |        |       |       |
| Fund | 0.77%       | 5.14%       | 9.47%            | 3.74%   | 2.36%                     | 4.01%                | 10.62% | 0.02% | -3.20% | 1.78% | 6.82% |

Based on net asset value/unit, after deduction asset management fee, custody fee and other charges, over one year period annualized yield rates. Yields and performance of past periods do not guarantee future performance of the fund.

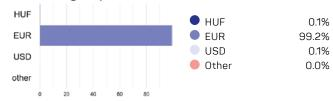
#### Portfolio manager



He graduated from the University of Pécs in finance in 2017, then started his professional career at Citibank in the field of controlling. In 2022, he obtained CFA certification. From 2019, he traded bonds and interest rate derivatives as the primary distributor at OTP Bank. In June 2024, he joined MBH Fund Management, where he is responsible for managing several bonds as well as a mixed fund.

Lugosi Barnabás portfolio manager

#### Net currency exposure



# Key facts

| ISIN                 |
|----------------------|
| Currency of the fund |
| Launch date          |
| Fund type            |
| Settlement date      |
| Net Asset Value      |
| Price/Unit           |

HU0000701560 HUF June 3, 1998 short term bond fund T+3 banking day 7,425,793,559 2.387744

# **Risk indicators of the Fund**

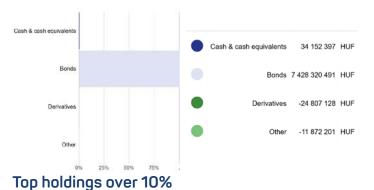
Net risk exposure100.08%Max Draw Down since inception-14.25%

|                    | 6 months | 1 year | 3 years |
|--------------------|----------|--------|---------|
| Standard deviation | 3.8%     | 5.5%   | 10.0%   |
| Sharpe Ratio       | 0.63     | 0.56   | -0.51   |

## Net asset value and price/unit



# Portfolio breakdown



POLGB 1.75 08/25/2031 SPGB 1.5 04/30/27

### Investment activity

The fund reinvestment it's proceeds from maturing bonds, by buying eur-hedged inflationprotected polish government bonds, we also participated on MBH Euro denominated corporate bond issuance. The duration is slightly above benchmark.



# MBH Euró Rövid Kötvény Alap

(MBH Euro Short Term Bond Fund)

Monthly Fact Sheet - 31 January 2025



#### Glossary

Unit Price (Net Asset Value per Unit): shows how much of the Fund's assets are available per unit, at which value units can be purchased or redeemed. We present the unit price according to the date of preparation of the report - the last distribution day of the previous month.

Settlement: how long after the purchase / redeemtion order the financial settlement takes place. (Eg: in the case of day T + 3, the transaction will be settled according to the unit price valid on the 3rd trading day after the order is placed.)

Investment period: the investment period is usually divided into short, medium and long term. In the short term, they typically think for a period of about one year, in the medium term for a period of about one to three years, and in the long term for more than 5 years. The recommended minimum investment period is determined in relation to the Fund's risk (the degree of historical exchange rate fluctuations experienced).

ISIN: (International Securities Identification Number): a unique international identifier for securities.

Aggregate risk indicator: provides guideance on the risk level of this product relative to other fund products. It shows how likely this product is to cause a financial loss because of the market movements or because we cannot pay you. The indicator is based on the fluctuations in daily returns of the retrospective values modelled on the Fund's theoretical portfolio composition over the past 10 years. Lower values typically mean lower risk and lower expected returns, while towards higher values the risk and expected return increase. This classification may change over the life of the Fund.

Net asset value: the assets of investment funds less the value of their liabilities, the market value of the total assets managed by the fund. We present a value determined according to the date of preparation of the report - the last distribution day of the previous month.

Portfolio: means the composition and totality of the assets held by investment funds.

Standard deviation: the average deviation of the yields from the average value, ie the fluctuation of the daily yields achieved in the past, the table shows data (6 years, 1 year and 3 years) looking back from the date of reporting - the last distribution day of the previous month.

Sharpe ratio: the ratio of excess return over risk-free return to standard deviation, the table shows data for the 6-month, 1-year and 3-year periods from the date of reporting to the date of reporting - the last trading day of the previous month.

Max Drawdown Indicator: Shows the percentage of the largest rate drop since the start of the Fund compared to the highest exchange rate value achieved in the past.

### Legal disclaimer

More detailed information about the costs related to distribution (purchase, holding, redemption) of investment units, the risks and investment policy of the Fund, is available in the Fund's Prospectus and Management Policy, as well as at the distribution places. Information provided in this document is not exhaustive, so in order to make an well-informed investment decision, please read carefully sections about the Fund's potential risks and detailed terms and conditions in the Fund's Prospectus, Management Policy and Key Investor Information, as well as the actual Fund related sections of the investment services and ancillary services policy of the relevant distributor, and inquire about the cost of registering the investment units in a securities account. Only mutual understanding of these documents and information ensures to make a conscious decision about whether investing into the Fund is in line with the investor's risk tolerancel

The informative documentation is available on the website www.mbhalapkezelo.hu and at the distribution places of the relevant distributors.

This document is a marketing communication material according to 55 of Section (1) Paragraph 4 of the Act on Collective Investment Trust and Their Managers, and on the Amendment of Financial Regulations, but does not mean any offer for distribution, and is not an investment- or a taxing advice.

The Fund Manager is MBH Alapkezelő Zrt. (number of supervisory licence: H-EN-III-22/2022), Chief Distributor of the Fund is MBH Bank Nyrt. (number of supervisory licence: H-EN-I-57/2023., member of the Budapest Stock Exchange).

